TOPS® Target Portfolio 2055 II

Portfolio Date: 3/31/2021

Maintained by: Matrix Trust Company

Fund Profile

CUSIP	87240V751
Morningstar Category	US SA Target-Date 2055
Subadvisor	Valmark Advisers, Inc.
Base Currency	US Dollar

Fee/ Expense

Net Expense Ratio	0.11
Fee per \$1,000	\$1.10

^{*}Fee per \$1000 is assuming no return and based on total net expense for one year

Investment Philosophy

Each of the TOPS Portfolios seeks a competitive return for its investment style. The TOPS Portfolios are collective investment funds that will invest primarily in Exchange Traded Funds representing multiple asset classes, including large cap value equities, large cap growth equities, mid cap value equities, mid cap growth equities, small cap value equities, small cap growth equities, large cap international equities, emerging markets equities, real estate, natural resources, intermediate corporate bonds, short term bonds, government bonds, high yield bonds and cash. Mutual fund investments may be made within the Portfolios where appropriate.

Operations Information

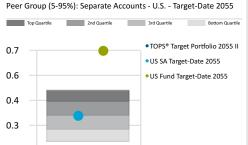
Net Assets - Share Class	0
Inception Date	5/31/2018
Turnover Ratio %	34.79

^{*}No commissions or redemption fees charged for purchases and sales of interests in the fund

Portfolio Construction

The TOPS Target Portfolio 2055 seeks to provide growth of capital by investing primarily in ETFs and other index-based vehicles that invest in common and preferred stocks, corporate and government bonds, real estate, and natural resources securities. The TOPS Target Portfolio 2055 places a greater emphasis on equity, real estate, and natural resource investments than on fixed income investments. The TOPS Target Portfolio 2055 may be appropriate for investors with long-term investment horizons who are willing to accept a high level of volatility in exchange for potentially higher investment returns. As the stated target date approaches, the TOPS Target Portfolio 2055 will place a greater emphasis on fixed income investments than equity investments.

Expense Relative to Peer Group

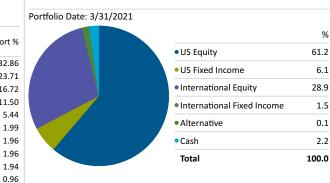


Top Holdings

Portfolio Date: 3/31/2021 Asset Name Port % NT S&P 500 Index Fund - DC - NL - 3 32.86 Vanguard Extended Market Index Admira 23.71 Vanguard Developed Markets Index Adm 16.72 Vanguard Emerging Mkts Stock Idx Adm 11.50 BNYM Mellon NSL REIT Index Fund Instl 5.44 Vanguard High-Yield Corporate Adm 1.99 Vanguard Short-Term Bond Index Adm 1.96 NT Col 1-10 Yr TIPS Idx Fd - NL - 3 1.96 Federated Hermes Treasury Obl IS 1.94

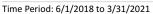
Vanguard Total Intl Bd Idx Admiral™

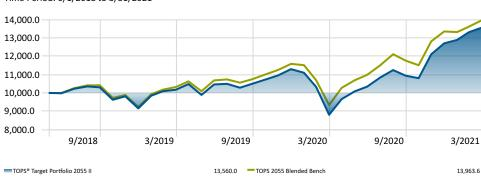
Asset Allocation



Investment Growth of \$10,000

Net Exp Ratio





*Blended Index Developed and Maintained by Matrix Trust Company

Trailing Returns - Investment and Index

	1 Month	3 Month	1 Year
TOPS® Target Portfolio 2055 II	1.88	6.74	53.97
TOPS 2055 Blended Bench	2.58	4.59	49.50

Risk & Return Since Inception

Calculation Benchmark: US Fund Target-Date 2055

	Inv	Cat Avg
Return	11.35	11.98
Std Dev Population	17.32	17.04
Downside Deviation	1.34	0.00
Alpha	-0.63	0.00
Beta	1.01	1.00
R2	98.88	100.00
Sharpe Ratio (arith)	0.57	0.61
Tracking Error	1.88	0.00

Principal Risk

Performance information reflects past performance and does not guarantee future results. All returns are net of any fees that accrued within the fund, for more information on the fees please visit the fund's web page noted above. Investment return and principal value will fluctuate such that shares, when redeemed, may be worth more or less than their original cost. All returns that exceed 12 months are annualized.

Investment Products: Not FDIC Insured - No Bank Guarantee - May Lose Value

Subadvisor:

Trustee:



Matrix Trust Company 717 17th Street, Suite 1300 Denver, CO 80202

Email: MatrixAdvisorServices@Broadridge.com Phone: 866.935.6824

TUS-THEOPTIMIZED FORTFOLLO SYSTEM

Valmark Advisers, Inc. Michael McClary 130 Springsdale Drive, Suite 300 Akron, OH 44333

© 2019 Morningstar. All Rights Reserved. The information contained herein: (1) is proprietary to Morningstar and/or its content providers; (2) may not be copied or distributed; and (3) is not warranted to be accurate, complete or timely. Neither Morningstar nor its content providers are responsible for any damages or losses arising from any use of this information. Past performance is no guarantee of future results.