# TOPS® Target Portfolio 2025 II

Portfolio Date: 9/30/2020

Maintained by: **Matrix Trust Company** 

# **Fund Profile**

CUSIP	87240V801
Morningstar Category	US SA Target-Date 2025
Subadvisor	Valmark Advisers, Inc.
Base Currency	US Dollar

#### Fee/ Expense

Net Expense Ratio	0.12
Fee per \$1,000	\$1.20

<sup>\*</sup>Fee per \$1000 is assuming no return and based on total net expense for one year

# **Investment Philosophy**

Each of the TOPS Portfolios seeks a competitive return for its investment style. The TOPS Portfolios are collective investment funds that will invest primarily in Exchange Traded Funds representing multiple asset classes, including large cap value equities, large cap growth equities, mid cap value equities, mid cap growth equities, small cap value equities, small cap growth equities, large cap international equities, emerging markets equities, real estate, natural resources, intermediate corporate bonds, short term bonds, government bonds, high yield bonds and cash. Mutual fund investments may be made within the Portfolios where appropriate.

## **Operations Information**

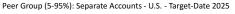
Net Assets - Share Class	10,130,000
Inception Date	3/31/2008
Turnover Ratio %	38.81

<sup>\*</sup>No commissions or redemption fees charged for purchases and sales of interests in the fund

## **Portfolio Construction**

The TOPS Target Portfolio 2025 seeks to provide growth of capital by investing primarily in ETFs and other index-based vehicles that invest in common and preferred stocks, corporate and government bonds, real estate, and natural resources securities. The TOPS Target Portfolio 2025 places a greater emphasis on equity, real estate, and natural resource investments than fixed income investments. The TOPS Target Portfolio 2025 may be appropriate for investors with an intermediate-to-long-term investment horizons who are willing to accept a moderate amount of volatility in exchange for the potential to earn greater returns than historically available with more conservative asset allocations. As the stated target date approaches, the TOPS Target Portfolio 2025 will place a greater emphasis on fixed income investments than equity investments.

### **Expense Relative to Peer Group**



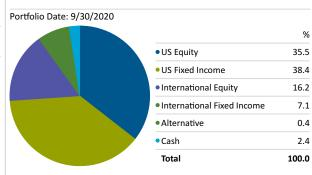


## **Top Holdings**

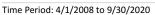
## Portfolio Date: 9/30/2020

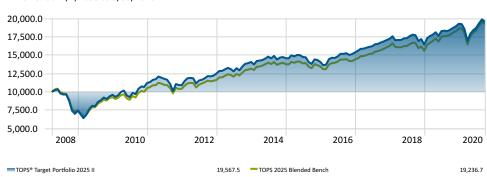
Asset Name	Port %
NT S&P 500 Index Fund - DC - NL - 3	19.99
Vanguard Short-Term Bond Index Adm	15.07
NT Agg Bond Index Fund - L - H	13.03
NT Col 1-10 Yr TIPS Idx Fd - NL - 3	10.10
Vanguard Extended Market Index Admira	10.01
Vanguard Developed Markets Index Adm	9.97
Vanguard Emerging Mkts Stock Idx Adm	5.97
BNYM Mellon NSL REIT Index Fund Instl	5.92
Vanguard Total Intl Bd Idx Admiral™	4.02
Vanguard High-Yield Corporate Adm	4.01

#### Asset Allocation



# Investment Growth of \$10,000





### \*Blended Index Developed and Maintained by Matrix Trust Company

# Trailing Returns - Investment and Index

	YTD	1 Year	3 Years
TOPS® Target Portfolio 2025 II	1.40	5.90	5.32
TOPS 2025 Blended Bench	3.46	8.08	7.00

# **Risk & Return Since Inception**

Calculation Benchmark: US Fund Target-Date 2025

	Inv	Cat Avg
Return	5.52	5.38
Std Dev Population	12.18	12.11
Downside Deviation	1.27	0.00
Alpha	0.17	0.00
Beta	0.99	1.00
R2	97.63	100.00
Sharpe Ratio (arith)	0.40	0.39
Tracking Error	1.89	0.00

## **Principal Risk**

Performance information reflects past performance and does not guarantee future results. All returns are net of any fees that accrued within the fund, for more information on the fees please visit the fund's web page noted above. Investment return and principal value will fluctuate such that shares, when redeemed, may be worth more or less than their original cost. All returns that exceed 12 months are annualized.

Investment Products: Not FDIC Insured - No Bank Guarantee - May Lose Value

Subadvisor:

Trustee



Matrix Trust Company 717 17th Street, Suite 1300 Denver, CO 80202

Email: MatrixAdvisorServices@Broadridge.com Phone: 866.935.6824

Valmark Advisers, Inc. Michael McClary 130 Springsdale Drive, Suite 300 Akron, OH 44333

© 2019 Morningstar, All Rights Reserved. The information contained herein; (1) is proprietary to Morningstar and/or its content providers; (2) may not be copied or distributed; and (3) is not warranted to be accurate, complete or timely. Neither Morningstar nor its content providers are responsible for any damages or losses arising from any use of this information. Past performance is no guarantee of future results.