# TOPS® Growth Portfolio

Portfolio Date: 9/30/2020

Maintained by: **Matrix Trust Company** 

# **Fund Profile**

CUSIP	337739767
Morningstar Category	US SA Allocation70% to 85% Equity
Subadvisor	Valmark Advisers, Inc.
Base Currency	US Dollar

# Fee/ Expense

Net Expense Ratio	0.15
Fee per \$1,000	\$1.50

\*Fee per \$1000 is assuming no return and based on total net expense for one year

# **Investment Philosophy**

Each of the TOPS Portfolios seeks a competitive return for its investment style. The TOPS Portfolios are collective investment funds that will invest primarily in Exchange Traded Funds representing multiple asset classes, including large cap value equities, large cap growth equities, mid cap value equities, mid cap growth equities, small cap value equities, small cap growth equities, large cap international equities, emerging markets equities, real estate, natural resources, intermediate corporate bonds, short term bonds, government bonds, high yield bonds and cash. Mutual fund investments may be made within the Portfolios where appropriate.

# **Operations Information**

Net Assets - Share Class 4,000,000 Inception Date 9/30/2005 Turnover Ratio % 42.97

\*No commissions or redemption fees charged for purchases and sales of interests in the fund

# **Portfolio Construction**

**Top Holdings** 

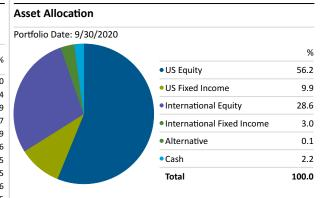
The TOPS Growth Portfolio seeks to provide capital appreciation by investing primarily in ETFs and other index-based vehicles that invest in corporate and government fixed income securities, common and preferred stocks, real estate, and natural resources securities. The TOPS Growth Portfolio places a greater emphasis on equity, real estate, and natural resource investments than fixed income investments, and has less emphasis on fixed income investments than the Moderate Growth Portfolio. The TOPS Growth Portfolio may be appropriate for investors with long-term investment time horizons who are willing to accept relatively high volatility in exchange for potentially higher returns.

# **Expense Relative to Peer Group**

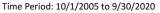


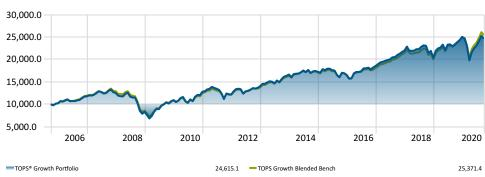
#### Portfolio Date: 9/30/2020 Port % Asset Name NT S&P 500 Index Fund - DC - NI - 3 30.90 Vanguard Extended Market Index Admira 21.04 Vanguard Developed Markets Index Adm 17.09 Vanguard Emerging Mkts Stock Idx Adm 11.07 BNYM Mellon NSL REIT Index Fund Instl 4.89





# Investment Growth of \$10,000





### \*Blended Index Developed and Maintained by Matrix Trust Company

### Trailing Returns - Investment and Index

	YTD	1 Year	3 Years
TOPS® Growth Portfolio	-1.73	5.22	5.51
TOPS Growth Blended Bench	1.84	9.24	7.58

# Risk & Return Since Inception

Calculation Benchmark: US Fund Allocation--70% to 85% Equity

	Inv	Cat Avg
Return	6.19	5.51
Std Dev Population	14.59	12.79
Downside Deviation	1.67	0.00
Alpha	0.25	0.00
Beta	1.13	1.00
R2	98.19	100.00
Sharpe Ratio (arith)	0.34	0.33
Tracking Error	2.58	0.00

### **Principal Risk**

Performance information reflects past performance and does not guarantee future results. All returns are net of any fees that accrued within the fund, for more information on the fees please visit the fund's web page noted above. Investment return and principal value will fluctuate such that shares, when redeemed, may be worth more or less than their original cost. All returns that exceed 12 months are annualized.

Investment Products: Not FDIC Insured - No Bank Guarantee - May Lose Value

Subadvisor:

Trustee



Matrix Trust Company 717 17th Street, Suite 1300 Denver, CO 80202

Email: MatrixAdvisorServices@Broadridge.com Phone: 866.935.6824



Valmark Advisers, Inc. Michael McClary 130 Springsdale Drive, Suite 300 Akron, OH 44333 Phone: 800.765.5201

© 2019 Morningstar, All Rights Reserved. The information contained herein; (1) is proprietary to Morningstar and/or its content providers; (2) may not be copied or distributed; and (3) is not warranted to be accurate, complete or timely. Neither Morningstar nor its content providers are responsible for any damages or losses arising from any use of this information. Past performance is no guarantee of future results.

Source: Morningstar Direct