Strategic Roadmap Agrsv II

Portfolio Date: 10/31/2020

Maintained by: Matrix Trust Company

| Fund Profile | |
|----------------------|-------------------------------|
| CUSIP | 87239R274 |
| Morningstar Category | US SA Allocation85%+ Equity |
| Manager Name | Brett Wessels, CFA |
| Subadvisor | Steele Capital Management Inc |

Fee/ Expense

Net Expense Ratio 0.24 Fee per \$1,000 \$2.40

Fee per \$1,000 is assuming no return and based on total net expense for one year

Portfolio Construction

The Aggressive Fund is a strategic asset allocation fund that invests in a diversified portfolio through the use of mutual funds, ETFs, individual securities and other pooled funds. The primary objective of the fund is longterm capital appreciation. The Aggressive Fund will typically allocate approximately 95% of assets in a combination of U.S. and foreign equities. The Aggressive Fund may also have an allocation to Real Estate, Commodities, or other alternative strategies to help it pursue its investment objectives. The fund is designed for those investors who seek long-term growth of capital and are willing to accept higher levels of market

Operations Information

Net Assets - Share Class 10,000 Inception Date 6/30/2015 Turnover Ratio % 12.05

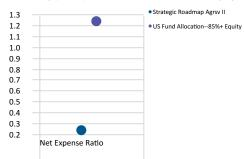
No commissions or redemption fees charged for purchases and sales of interests in the fund

Investment Philosophy

The Matrix Trust Company sponsored Strategic Roadmap Portfolios are a series of risk-based CIFs designed to provide retirement plan participants with broadly diversified portfolios that align with their own risk profile and time horizon. Steele Capital Management, the subadvisor to these funds, embraces strategic asset allocation using multiple asset classes and strategies. For additional information, go to www.steelecapital.com.

Expense Relative to Peer Group

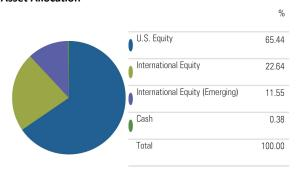
Peer Group (5-95%): Funds - U.S. - Allocation--85%+ Equity



Top 10 Holdings

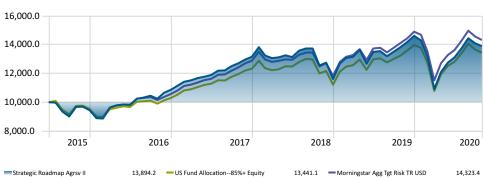
| Asset Name | Port % |
|---|--------|
| Schwab International Equity ETF™ | 22.64 |
| DoubleLine Shiller Enhanced CAPE® I | 16.86 |
| Schwab US Large-Cap ETF™ | 12.38 |
| Vanguard FTSE Emerging Markets ETF | 11.55 |
| iShares Morningstar Large-Cap Value ETF | 10.76 |
| iShares Morningstar Mid-Cap Growth ETF | 6.33 |
| iShares Morningstar Mid-Cap ETF | 6.05 |
| iShares Morningstar Mid-Cap Value ETF | 5.49 |
| Schwab US Small-Cap ETF™ | 2.87 |
| iShares Morningstar Small-Cap Value ETF | 2.36 |

Asset Allocation



Investment Growth

Time Period: 7/1/2015 to 10/31/2020



Trailing Returns - Investment and Index

| | YTD | 1 Year | 3 Years | 5 Years |
|---------------------------------|-------|--------|---------|---------|
| Strategic Roadmap Agrsv II | -4.92 | 0.46 | 3.02 | 7.52 |
| US Fund Allocation85%+ Equity | -3.79 | 1.48 | 3.97 | 6.64 |
| Morningstar Agg Tgt Risk TR USD | -3.89 | 1.45 | 4.86 | 8.03 |

Risk & Return Since Inception

Calculation Benchmark: Morningstar Agg Tgt Risk TR USD

| | Inv | Cat Avg |
|----------------------|-------|---------|
| Return | 6.36 | 5.67 |
| Std Dev Population | 4.52 | 4.10 |
| Downside Deviation | 0.51 | 0.31 |
| Alpha | -0.09 | -0.10 |
| Beta | 1.11 | 1.01 |
| R2 | 98.94 | 99.19 |
| Sharpe Ratio (arith) | 0.12 | 0.11 |
| Tracking Error | 0.66 | 0.37 |
| | | |

Principal Risk

Performance information reflects past performance and does not guarantee future results. All returns are net of any fees that accrued within the fund, for more information on the fees please visit the fund's web page noted above. Investment return and principal value will fluctuate such that shares, when redeemed, may be worth more or less than their original cost. All returns that exceed 12 months are annualized.

Investment Products: Not FDIC Insured - No Bank Guarantee - May Lose Value

Trustee:



Matrix Trust Company 717 17th Street. Suite 1300 Denver, CO 80202

Email: MatrixAdvisorServices@Broadridge.com Phone: 866.935.6824

Steele Capital Management **Brett Wessels** 788 Main Street Dubuque, IA 52001

(800) 397-2097

© 2019 Morningstar. All Rights Reserved. The information contained herein: (1) is proprietary to Morningstar and/or its content providers; (2) may not be copied or distributed; and (3) is not warranted to be accurate, complete or timely. Neither Morningstar nor its content providers are responsible for any damages or losses arising from any use of this information. Past performance is no guarantee of future results.