# StarCore International Fund®

Portfolio Date: 3/31/2025

Maintained by: **Matrix Trust Company** 

Fund Profile	
CUSIP	337739486
Morningstar Category	US SA Foreign Large Blend
Manager Name	Matt Lankford
Base Currency	US Dollar

#### Fee/ Expense

•	
Net Expense Ratio	0.76
Fee per \$1,000	\$7.60

<sup>\*</sup>Fee per \$1000 is assuming no return and based on total net expense for one year

#### **Portfolio Construction**

This Fund seeks to invest in thirty-eight countries, excluding the U.S. & Canada, through mutual funds that invest in both developed and emerging markets. Under normal circumstances, the Fund will invest up to 98% of its assets in equity mutual funds. The Fund will seek to diversify amongst all market capitalizations and styles, with the intention of gaining the potential benefits of investment opportunities outside the U.S. and Canada.


#### **Operations Information**

Net Assets - Share Class 1,480,000 Inception Date 11/30/2006 14.97 Turnover Ratio %

#### **Investment Philosophy**

The StarPath Funds® investment philosophy is based on the following core beliefs for equity investing: Diversification reduces risk; Markets are efficient; Asset allocation is the key determinate of portfolio returns; Passive management is superior to active management; Asset class investing is superior to indexing. Rogers' core beliefs for fixed-income investing include: Invest in high-quality, investment grade fixed-income securities and Keep durations and maturities short to intermediate.

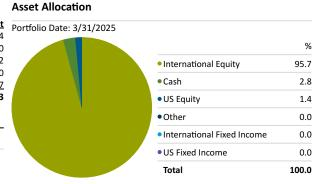
Top Holdings	
Asset Name	Port %
DFA International Core Equity I	54.53
DFA Emerging Markets Core Equity I	19.16
DFA Large Cap International I	16.15
DFA International Value I	8.47
Federated Hermes Treasury Obl IS	1.69



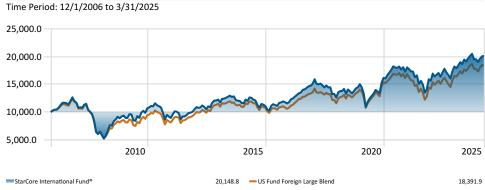
38.50

37.28





## **Investment Growth**



**Equity Style** 

Equity Style Value %

Equity Style Core %

Equity Style Growth % 24.22

•	· .		
	YTD	1 Year	3 Years
StarCore International Fund®	6.04	6.16	5.25
US Fund Foreign Large Blend	6.49	6.01	5.53

Trailing Returns - Investment and Category

### **Risk & Return Since Inception** Inv 3.90 Return Г F

Std Dev Population	18.12	17.03
Downside Deviation	5.48	4.77
Alpha	-2.07	-2.50
Beta	1.40	1.33
R2	89.70	91.27
Sharpe Ratio (arith)	0.13	0.11
Tracking Error	7.62	6.45

Cat Avg

3.33

#### Principal Risk

Performance information reflects past performance and does not guarantee future results. All returns are net of any fees that accrued within the fund, for more information on the fees please visit the fund's web page noted above. Investment return and principal value will fluctuate such that shares, when redeemed, may be worth more or less than their original cost. All returns that exceed 12 months are annualized.

Investment Products: Not FDIC Insured - No Bank Guarantee - May Lose Value

Subadvisor:

Trustee:



Matrix Trust Company 717 17th Street, Suite 1300 Denver, CO 80202 Email: MatrixAdvisorServices@Broadridge.com Phone: 866.935.6824



Rogers Wealth Group Craig Rogers 1330 Summit Avenue Fort Worth, TX 76102 T: 866-4-ROGERS

© 2021 Morningstar. All Rights Reserved. The information contained herein: (1) is proprietary to Morningstar and/or its content providers; (2) may not be copied or distributed; and (3) is not warranted to be accurate, complete o timely. Neither Morningstar nor its content providers are responsible for any damages or losses arising from any use of this information. Past performance is no guarantee of future results.

<sup>\*</sup>No commissions or redemption fees charged for purchases and sales of interests in the fund