# **Fund Profile**

CUSIP	337739536
Morningstar Category	SA Moderately Aggressive Allocation
Manager Name	Matt Lankford
Base Currency	US Dollar

## Fee/ Expense

Net Expense Ratio	0.68
Fee per \$1,000	\$6.80

<sup>\*</sup>Fee per \$1000 is assuming no return and based on total net expense for one year

## **Portfolio Construction**

This Fund seeks more aggressive wealth enhancement through increased exposure to equity positions, while maintaining a smaller allocation of fixed-income mutual funds. The Fund will seek to invest 80% of its assets in equity mutual funds and 20% of its assets in fixed-income mutual funds. Under normal circumstances, the equity portion of the Fund will consist of 65-85% U.S. equity mutual funds and 15-35% international equity mutual funds.

## **Operations Information**

Net Assets - Share Class	33,460,000
Inception Date	11/30/2006
Turnover Ratio %	13.11

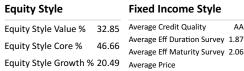
<sup>\*</sup>No commissions or redemption fees charged for purchases and sales of interests in the fund

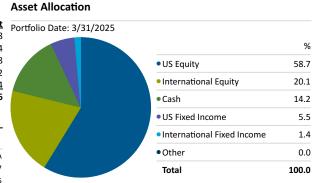
## **Investment Philosophy**

The StarPath Funds® investment philosophy is based on the following core beliefs for equity investing: Diversification reduces risk; Markets are efficient; Asset allocation is the key determinate of portfolio returns; Passive management is superior to active management; Asset class investing is superior to indexing. Rogers' core beliefs for fixed-income investing include: Invest in high-quality, investment grade fixed-income securities and Keep durations and maturities short to intermediate.

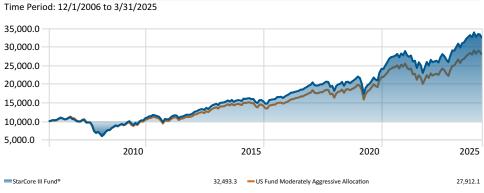
#### **Top Holdings** Asset Name Port % DFA US Core Equity 1 I 46.33 DFA International Core Equity I 15.42 DFA Five-Year Global Fixed-Income I 8.28 DFA Short-Term Government I 8.27 DFA Real Estate Securities I 7.24 DFA Emerging Markets Core Equity I 4.87 DFA US Large Cap Value I 3.06 DFA US Small Cap Value I 2.73 DFA Inflation-Protected Securities I 2.08 Federated Hermes Treasury Obl IS 1.72







## **Investment Growth**



# Trailing Returns - Investment and Category

	YTD	1 Year 3	Years
StarCore III Fund®	-0.79	4.96	5.40
IIS Fund Moderately Aggressive Allocation	-1 02	4 60	4 78

## **Risk & Return Since Inception**

	Inv	Cat Avg
Return	6.64	5.77
Std Dev Population	13.69	13.11
Downside Deviation	1.77	1.41
Alpha	1.14	0.41
Beta	1.10	1.06
R2	96.71	97.97
Sharpe Ratio (arith)	0.38	0.33
Tracking Error	2.78	2.01

## Principal Risk

Performance information reflects past performance and does not guarantee future results. All returns are net of any fees that accrued within the fund, for more information on the fees please visit the fund's web page noted above. Investment return and principal value will fluctuate such that shares, when redeemed, may be worth more or less than their original cost. All returns that exceed 12 months are annualized.

Investment Products: Not FDIC Insured - No Bank Guarantee - May Lose Value

Subadvisor:

Trustee:



Matrix Trust Company 717 17th Street, Suite 1300 Denver, CO 80202 Email: MatrixAdvisorServices@Broadridge.com Phone: 866.935.6824



Rogers Wealth Group Craig Rogers 1330 Summit Avenue Fort Worth, TX 76102 T: 866-4-ROGERS

© 2021 Morningstar. All Rights Reserved. The information contained herein: (1) is proprietary to Morningstar and/or its content providers; (2) may not be copied or distributed; and (3) is not warranted to be accurate, complete o timely. Neither Morningstar nor its content providers are responsible for any damages or losses arising from any use of this information. Past performance is no guarantee of future results.