# StarTrack 2040 Fund®

Portfolio Date: 12/31/2024

Maintained by: **Matrix Trust Company** 

Fund Profile		
CUSIP Morningstar Category Manager Name Base Currency	337739445 US SA Target-Date 2040 Matt Lankford US Dollar	
Fee/ Expense		
Net Expense Ratio	0.69	
Fee per \$1,000	\$6.90	

<sup>\*</sup>Fee per \$1000 is assuming no return and based on total net expense for one year

## **Portfolio Construction**

The 2040 Fund seeks to invest 90% of its assets in equity mutual funds and 10% of its assets in fixed-income mutual funds. The Fund will strive to maintain such an asset mix, depending on the prevailing market conditions, until approximately 10-20 years before the stated target date. Once the Fund is within the final 10-20 years of the target date, the Fund will seek to reduce risk on a periodic basis by adjusting the Fund's ratio of equity to fixed-income mutual funds downward as the target date approaches. Upon the target date, the Fund will seek to achieve an asset allocation of 30% equity mutual funds and 70% fixed-income mutual funds.

## **Operations Information**

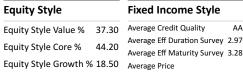
Net Assets - Share Class 13,870,000 Inception Date 11/30/2006 18.45 Turnover Ratio %

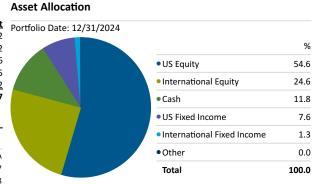
# **Investment Philosophy**

The StarPath Funds® investment philosophy is based on the following core beliefs for equity investing: Diversification reduces risk; Markets are efficient; Asset allocation is the key determinate of portfolio returns; Passive management is superior to active management; Asset class investing is superior to indexing. Rogers' core beliefs for fixed-income investing include: Invest in high-quality, investment grade fixed-income securities and Keep durations and maturities short to intermediate.

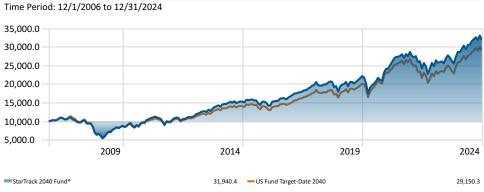
Top Holdings				
Asset Name	Port %			
DFA US Core Equity 1 I	41.11			
DFA International Core Equity I	17.21			
DFA Global Real Estate Securities Pol	7.89			
DFA Five-Year Global Fixed-Income I	7.15			
DFA Short-Term Government I	7.14			
DFA Emerging Markets Core Equity I	5.77			
DFA US Large Cap Value I	3.99			
DFA Inflation-Protected Securities I	3.97			
DFA US Small Cap Value I	3.96			
Federated Hermes Treasury Obl IS	1.82			







#### **Investment Growth**



	YTD	1 Year	3 Years
StarTrack 2040 Fund®	11.10	11.10	3.60
US Fund Target-Date 2040	12.44	12.44	2.89

Trailing Returns - Investment and Category

#### **Risk & Return Since Inception** Cat Avg Inv 6.63 6.03 Return Std Dev Population 15.00 14.08 **Downside Deviation** 2.45 1.32 Alpha 0.83 0.38 Beta 1.20 1.14 96.92 99.47 Sharpe Ratio (arith) 0.35 0.33 Tracking Error 3.62 2.02

# **Principal Risk**

Performance information reflects past performance and does not guarantee future results. All returns are net of any fees that accrued within the fund, for more information on the fees please visit the fund's web page noted above. Investment return and principal value will fluctuate such that shares, when redeemed, may be worth more or less than their original cost. All returns that exceed 12 months are annualized.

Investment Products: Not FDIC Insured - No Bank Guarantee - May Lose Value

Subadvisor:

Trustee:



Matrix Trust Company 717 17th Street, Suite 1300 Denver, CO 80202 Email: MatrixAdvisorServices@Broadridge.com Phone: 866.935.6824



Rogers Wealth Group Craig Rogers 1330 Summit Avenue Fort Worth, TX 76102 T: 866-4-ROGERS

© 2021 Morningstar. All Rights Reserved. The information contained herein: (1) is proprietary to Morningstar and/or its content providers; (2) may not be copied or distributed; and (3) is not warranted to be accurate, complete o timely. Neither Morningstar nor its content providers are responsible for any damages or losses arising from any use of this information. Past performance is no guarantee of future results.

<sup>\*</sup>No commissions or redemption fees charged for purchases and sales of interests in the fund