GoalPath 2050 Moderate Portfolio I

Portfolio Date: 3/31/2022

Maintained by: **Matrix Trust Company**

Fund Profile

CUSIP	87240V488
Morningstar Category	US SA Target-Date 2050
Base Currency	US Dollar

Fee/ Expense

Net Expense Ratio	0.13
Fee per \$1,000	\$1.30

^{*}Fee per \$1000 is assuming no return and based on total net expense for one year

Investment Philosophy

The Matrix Trust Company GoalPath Portfolios are designed to manage risks that face retirement plan investors when it comes to replacing their income. The GoalPath Portfolios take into account the transfer of human capital (current and future earnings power) to financial capital (retirement savings) over time. As retirement approaches, the Goalpath Portfolios recognizes this shifting risk and gradually change their asset allocation, holding more growth-focused assets (stocks and bonds) when an investor is many years away and more inflation protected hedged income securities (TIPS) as the target retirement date approaches. Conceptually, you can think of this process as systematically investing and accumulating "slices of retirement income" — a stream of inflation-adjusted annual income throughout retirement. By seeking to manage the relevant risks, we aim to increase clarity for investors as they plan for retirement. and to enable the delivery of meaningful information to help participants and plan sponsors better assess retirement readiness.

Operations Information

Net Assets - Share Class	1,360,000
Inception Date	12/31/2018
Turnover Ratio %	4.39

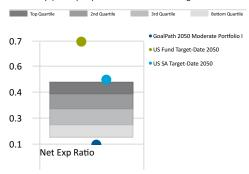
^{*}No commissions or redemption fees charged for purchases and sales of interests in the fund

Investment Strategy

The GoalPath 2050 Moderate Portfolio focuses on growth consistent with its target retirement date and, as it approaches its target date, management of retirement income risk. It seeks to allocate between fixed income and equity growth investments to balance income risk management against the opportunity to grow expected retirement income. The overall effect of interest rate fluctuations and equity market performance may impact the ability to achieve a desired level of retirement income. The portfolio may be appropriate for investors with a moderate risk tolerance and a planned retirement date on or about 2050. The portfolio invests in an allocation of global equities, global fixed income, and treasury inflation protected securities by investing in mutual funds, collective investment funds, exchange-traded funds and other pooled investment vehicles. The portfolio will initially allocate approximately 95% of assets in global equities. 5% in global fixed income, and initially 0% in treasury inflation protected securities. As the portfolio's target date approaches the global equities and fixed income allocation will be reduced and allocated to treasury inflation protected securities, reaching its most conservative allocation of approximately 50% global equities on or about its target retirement date.

Expense Relative to Peer Group





Trailing Returns - Investment and Index

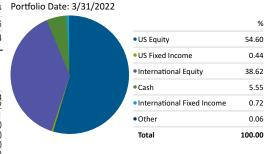
	3 Mth	YTD	1 Year 3	Years
GoalPath 2050 Moderate Portfolio I	-5.64	-5.64	5.20	13.56
Morningstar Lifetime Mod 2050 TR USD	-5.38	-5.38	4.81	11.64

Risk & Return Since Inception

Calculation Benchmark: Morningstar Lifetime Mod 2050 TR USD

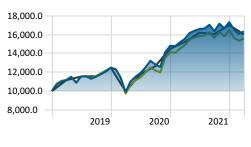
	Inv	Cat Avg
Return	16.30	14.62
Std Dev Population	16.26	16.31
Downside Deviation	0.93	0.00
Alpha	1.58	0.00
Beta	0.99	1.00
R2	98.90	100.00
Sharpe Ratio (arith)	0.94	0.84
Tracking Error	1.74	0.00

Asset Allocation



Investment Growth of \$10,000

Time Period: 1/1/2019 to 3/31/2022
Peer Group (5-95%): Collective Investment Trusts - U.S Target-Date 2050



GoalPath Top Holdings & Trailing Returns

Holding Name	YTD	1 Year	3 Years	5 Years	10 Years
State Street Equity 500 Index K	-4.61	15.56	18.79	15.88	
State Street Glb All Cap Eq ex-US Idx K	-6.08	-1.85	7.59	6.84	
State Street Small/Mid Cap Equity Idx K	-9.06	-4.68	14.33	12.27	
Federated Hermes Treasury Obl IS	0.01	0.01	0.62	0.96	0.51
Fidelity® International Bond Index	-4.61	-4.50			
State Street Aggregate Bond Index K	-5.98	-4.29	1.65	2.06	

Principal Risk

Performance information reflects past performance and does not guarantee future results. All returns are net of any fees that accrued within the fund, for more information on the fees please visit the fund's web page noted above. Investment return and principal value will fluctuate such that shares, when redeemed, may be worth more or less than their original cost. All returns that exceed 12 months are annualized.

Investment Products: Not FDIC Insured - No Bank Guarantee - May Lose Value

Trustee



Matrix Trust Company 717 17th Street, Suite 1300

Denver, CO 80202

Email: MatrixAdvisorServices@Broadridge.com Phone: 866.935.6824



Subadvisor



GoalPath Solutions 10975 Benson

Corporate Woods - Bldg 12 STE 560 Overland Park, KS 66210

Phone: 816.708.4700

© 2021 Morningstar. All Rights Reserved. The information contained herein: (1) is proprietary to Morningstar and/or its content providers; (2) may not be copied or distributed; and (3) is not warranted to be accurate, complete or timely. Neither Morningstar nor its content providers are responsible for any damages or losses arising from any use of this information. Past performance is no guarantee of future results.