3EDGE TargetRisk Moderate Fund Class I

\$5.80

Portfolio Date: 12/31/2024

Maintained by: Matrix Trust Company

Fund Profile CUSIP 57687M606 Morningstar Category US SA Moderate Allocation

Base Currency US Dollar

Fee/ Expense Net Expense Ratio 0.58

Investment Strategy

The 3EDGE TargetRisk Moderate Fund (the "Moderate Fund") is a globally diversified, multi-asset portfolio, invested across a wide variety of asset classes and geographies. Investment exposure is achieved primarily through the use of index exchange traded funds (ETFs). The investment objective is to generate long-term capital appreciation and attractive risk-adjusted returns over full market cycles. The Moderate Fund may be appropriate for investors who are more focused on longer-term capital appreciation and have a time horizon of more than 3 years, at least for this component of an investor's overall liquid assets.

Operations Information

Fee per \$1,000

Net Assets - Share Class	1,330,000
Inception Date	7/5/2023
Turnover Ratio %	59.32

^{*}No commissions or redemption fees charged for purchases and sales of interests in the fund


Investment Philosophy

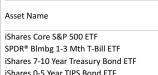
Top Holdings

Portfolio Date: 12/31/2024

3EDGE focuses exclusively on top down, portfolio allocation to create globally diversified portfolios. 3EDGE's goal is to generate attractive, risk-adjusted returns over full market cycles by making investments in undervalued asset classes that are poised to begin a period of market outperformance due to identified catalysts. 3EDGE believes that markets tend to be relatively micro-efficient and macro-inefficient. This means that oftentimes market indices tend to outperform individual security selection due to wide dissemination of information about publicly traded securities. However, when investing across asset classes and geographies at the index level there is far less information available and herein lies the opportunity. Since asset classes at the index level are part of a complex, non-linear, dynamic system they tend to be more difficult to understand and therefore they are generally more apt to be mispriced than individual securities.

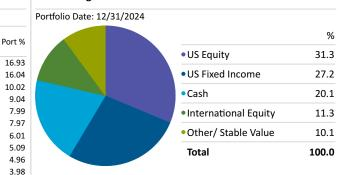
Expense Relative to Peer Group





SibAres McIll Fall 10.02 Ishares 7-10 Year Treasury Bond ETF 9.04 SPDR® Gold MiniShares 7.99 Vanguard Dividend Appreciation ETF 7.97 ishares TIPS Bond ETF 6.01 Vanguard Total International Stock ETF 5.09 Ishares MSCI India ETF 4.96 Ishares MSCI USA Quality Factor ETF 3.98

3EDGE TargetRisk Moderate Class I - Asset Allocation



Investment Growth of \$10,000

Net Exp Ratio



Trailing Returns - Investment & Benchmark

	1 Mth	3 Mth	1 Year
3EDGE TargetRisk Moderate Fund Class I	-2.64	-2.77	5.67
S&P Target Risk Moderate TR USD	-1.94	-1.99	7.97

Risk & Return Since Inception

Display Benchmark 1: S&P Target Risk Moderate TR USD

	Inv	Bmk1
Return	8.15	11.78
Std Dev Population	5.94	8.72
Downside Deviation	3.90	0.00
Alpha	-1.33	0.00
Beta	0.60	1.00
R2	77.39	100.00
Sharpe Ratio (arith)	0.05	0.31
Tracking Error	4.63	0.00

Principal Risk

0.6

0.4

Performance information reflects past performance and does not guarantee future results. All returns are net of any fees that accrued within the fund, for more information on the fees please visit https://www.broadridge.com/cit/3edge-asset-management. Investment return and principal value will fluctuate such that shares, when redeemed, may be worth more or less than their original cost. All returns that exceed 12 months are annualized.

Investment Products: Not FDIC Insured - No Bank Guarantee - May Lose Value

Subadvisor:

Trustee:



Matrix Trust Company 717 17th Street, Suite 1300 Denver, CO 80202 Email: MatrixAdvisorServices@Broadridge.com Phone: 866.935.6824



3EDGE Asset Management 999 Vanderbilt Beach Road, Suite 200 Naples, FL 34108 T: 844.903.3343

999 Vanderbilt E
Naples, FL 34108

© 2021 Morningstar. All Rights Reserved. The information contained herein: (1) is proprietary to Morningstar and/or its content providers; (2) may not be copied or distributed; and (3) is not warranted to be accurate, complete or timely. Neither Morningstar nor its content providers are responsible for any damages or losses arising from any use of this information. Past performance is no guarantee of future results.

^{*}Fee per \$1000 is assuming no return and based on total net expense for one year.