3EDGE TargetRisk Growth Fund Class I

Portfolio Date: 12/31/2024

Maintained by: Matrix Trust Company

Fund Profile

CUSIP 57687M804

Morningstar Category US SA Moderately Aggressive Allocation

Base Currency US Dollar

Fee/ Expense

 Net Expense Ratio
 0.61

 Fee per \$1,000
 \$6.10

*Fee per \$1000 is assuming no return and based on total net expense for one year.

Investment Strategy

The 3EDGE TargetRisk Growth Fund (the "Growth Fund") is a globally diversified, multi-asset portfolio invested across a wide variety of asset classes and geographies. Investment exposure is achieved primarily through the use of index exchange traded funds (ETFs). The investment objective is to seek to generate long-term capital appreciation over full market cycles but with a lower risk profile in terms of volatility and maximum drawdown than a traditional all-equity portfolio. An appropriate time horizon for the Growth Fund would be more than 10 years, at least for this component of an investor's overall liquid assets.

Operations Information

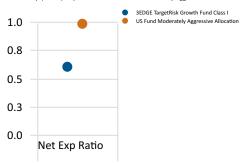
Net Assets - Share Class260,000Inception Date7/5/2023Turnover Ratio %51.83

Investment Philosophy

3EDGE focuses exclusively on top down, portfolio allocation to create globally diversified portfolios. 3EDGE's goal is to generate attractive, risk-adjusted returns over full market cycles by making investments in undervalued asset classes that are poised to begin a period of market outperformance due to identified catalysts. 3EDGE believes that markets tend to be relatively micro-efficient and macro-inefficient. This means that oftentimes market indices tend to outperform individual security selection due to wide dissemination of information about publicly traded securities. However, when investing across asset classes and geographies at the index level there is far less information available and herein lies the opportunity. Since asset classes at the index level are part of a complex, non-linear, dynamic system they tend to be more difficult to understand and therefore they are generally more apt to be mispriced than individual securities.

Expense Relative to Peer Group

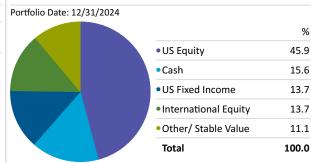
Peer Group (5-95%): Separate Accounts - U.S. - Moderately Aggressive Allocation



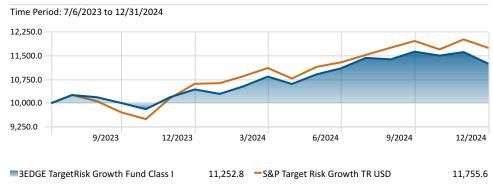
Top Holdings			
Portfolio Date: 12/31/2024			

Asset Name	Port %
iShares Core S&P 500 ETF	26.91
SPDR® Blmbg 1-3 Mth T-Bill ETF	13.03
SPDR® Gold MiniShares	9.00
Vanguard Dividend Appreciation ETF	8.98
Vanguard Total International Stock ETF	8.15
iShares 7-10 Year Treasury Bond ETF	8.02
iShares MSCI USA Quality Factor ETF	6.98
Global X Defense Tech ETF	4.96
iShares MSCI India ETF	3.98
WisdomTree Bloomberg US Dllr Bullish E	3.87

3EDGE TargetRisk Growth Class I - Asset Allocation



Investment Growth of \$10,000



Trailing Returns - Investment & Benchmark

	1 Mth	3 Mth	1 Year
3EDGE TargetRisk Growth Fund Class I	-3.20	-3.31	7.82
S&P Target Risk Growth TR USD	-2.24	-1.84	10.73

Risk & Return Since Inception

Display Benchmark 1: S&P Target Risk Growth TR USD

	Inv	BWKI
Return (Rolling Average)	9.71	14.56
Std Dev Population	7.57	9.94
Downside Deviation	4.31	0.00
Alpha	-1.67	0.00
Beta	0.67	1.00
R2	77.63	100.00
Sharpe Ratio (arith)	0.18	0.46
Tracking Error	4.99	0.00

Principal Risk

Performance information reflects past performance and does not guarantee future results. All returns are net of any fees that accrued within the fund, for more information on the fees please visit https://www.broadridge.com/cit/3edge-asset-management. Investment return and principal value will fluctuate such that shares, when redeemed, may be worth more or less than their original cost. All returns that exceed 12 months are annualized.

Investment Products: Not FDIC Insured - No Bank Guarantee - May Lose Value

Trustee:

Subadvisor:



Matrix Trust Company 717 17th Street, Suite 1300 Denver, CO 80202 Email: MatrixAdvisorServices@Broadridge.com Phone: 866.935.6824



3EDGE Asset Management 999 Vanderbilt Beach Road, Suite 200 Naples, FL 34108 T: 844.903.3343

© 2021 Morningstar. All Rights Reserved. The information contained herein: (1) is proprietary to Morningstar and/or its content providers; (2) may not be copied or distributed; and (3) is not warranted to be accurate, complete or timely. Neither Morningstar nor its content providers are responsible for any damages or losses arising from any use of this information. Past performance is no guarantee of future results.

^{*}No commissions or redemption fees charged for purchases and sales of interests in the fund